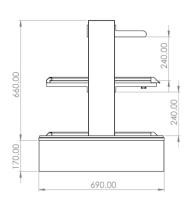
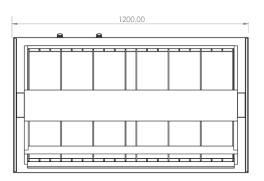
cossiga

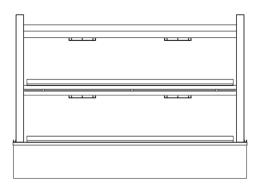


PRODUCT FEATURES

- Heated aluminium base and shelf
- Overhead ceramic heaters and LED lighting
- o Digital thermostatic controller
- Ticket strips on shelf and base
- Removable stainless steel dividers to allow for varied spacings







CABINET DIMENSIONS AND SPECIFICATIONS

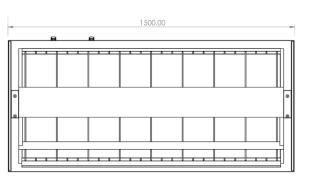
MODEL	CABINET				BENCH TOP CUT OUT HOLE SIZE	SHELVING	OPERATING TEMP	SHELF	DISPLAY	FREQUENCY	POWER		CONNECTION POWER CORD 2200MM		POWER CORD		PACKED FOR SHIPPING			
	LENGTH (MM)	DEPTH (MM)	HEIGHT (MM)	WEIGHT KG	WXD		DEG C	WXD	M²	Hz	KW 230V	AMP	NZ/AUS	UK 13 AMP	V	LENGTH (MM)	DEPTH (MM)	HEIGHT (MM)	WEIGHT KG	
OTSHC12	1200	690	830	126	1174 X 666	1 + BASE	75-85	1060 X 525	1.11	50/60	2.1	9.0	3 PIN PLUG 15 AMP	3 PIN PLUG	220-240	1300	770	1000	133	

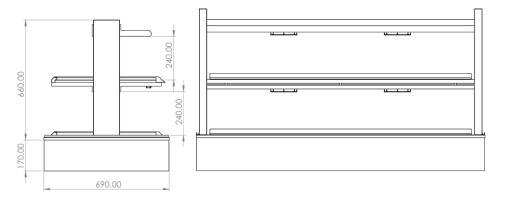
cossiga



PRODUCT FEATURES

- Heated aluminium base and shelf
- Overhead ceramic heaters and LED lighting
- Digital thermostatic controller
- Ticket strips on shelf and base
- Removable stainless steel dividers to allow for varied spacings





CABINET DIMENSIONS AND SPECIFICATIONS

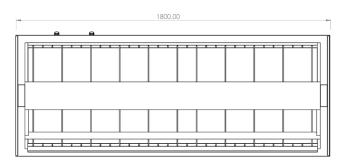
MODEL	CABINET			BENCH TOP CUT OUT HOLE SIZE	SHELVING	OPERATING TEMP	SHELF	DISPLAY	FREQUENCY	POWER		CONNECTION POWER CORD 2200MM		VOLTAGE	PACKED FOR SHIPPING				
	LENGTH (MM)	DEPTH (MM)	HEIGHT (MM)	WEIGHT KG	WXD		DEG C	WXD	M²	Hz	KW 230V	AMP	NZ/AUS	UK 13 AMP	V	LENGTH (MM)	DEPTH (MM)	HEIGHT (MM)	WEIGHT KG
OTSHC15	1500	690	830	158	1474 X 666	1 + BASE	75-85	1360 X 525	1.43	50/60	2.6	11.4	LEAD ONLY	LEAD ONLY	220-240	1600	770	1000	166

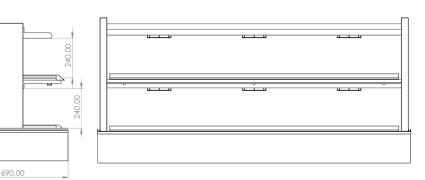
cossiga



PRODUCT FEATURES

- Heated aluminium base and shelf
- Overhead ceramic heaters and LED lighting
- Digital thermostatic controller
- Ticket strips on shelf and base
- Removable stainless steel dividers to allow for varied spacings





CABINET DIMENSIONS AND SPECIFICATIONS

MODEL	CABINET				BENCH TOP CUT OUT HOLE SIZE	SHELVING	OPERATING TEMP	SHELF	DISPLAY	FREQUENCY	POWER		CONNECTION POWER CORD 2200MM		VOLTAGE	PACKED FOR SHIPPING			
	LENGTH (MM)	DEPTH (MM)	HEIGHT (MM)	WEIGHT KG	WXD		DEG C	WXD	M²	Hz	KW 230V	AMP	NZ/AUS	UK 13 AMP	V	LENGTH (MM)	DEPTH (MM)	HEIGHT (MM)	WEIGHT KG
OTSHC18	1800	690	830	189	1774 X 666	1 + BASE	75-85	1660 X 525	1.74	50/60	3.9	16.7	LEAD ONLY	LEAD ONLY	220-240	1900	770	1000	200